3

4

5

6



Document Number: DSP1033

Date: 2013-06-24

Version: 1.1.0b

Profile Registration Profile

7
8 IMPORTANT: This specification is not a standard. It does not necessarily reflect the views of the DMTF or all of its members. Because this document is a Work in Progress, this specification may still change, perhaps profoundly. This document is available for public review and comment until the stated expiration date.

- 9 This document expires on: 2013-12-23.
- 10 Target version for DMTF Standard: 1.1.0.
- 11 Provide any comments through the DMTF Feedback Portal: http://www.dmtf.org/standards/feedback
- Document Type: Specification
- 13 Document Status: Work in Progress
- 14 Document Language: en-US

Copyright notice

Copyright © 2006-2013 Distributed Management Task Force, Inc. (DMTF). All rights reserved.

- DMTF is a not-for-profit association of industry members dedicated to promoting enterprise and systems management and interoperability. Members and non-members may reproduce DMTF specifications and documents, provided that correct attribution is given. As DMTF specifications may be revised from time to time, the particular version and release date should always be noted.
- Implementation of certain elements of this standard or proposed standard may be subject to third party patent rights, including provisional patent rights (herein "patent rights"). DMTF makes no representations to users of the standard as to the existence of such rights, and is not responsible to recognize, disclose, or identify any or all such third party patent right, owners or claimants, nor for any incomplete or inaccurate identification or disclosure of such rights, owners or claimants. DMTF shall have no liability to any party, in any manner or circumstance, under any legal theory whatsoever, for failure to recognize, disclose, or identify any such third party patent rights, or for such party's reliance on the standard or incorporation thereof in its product, protocols or testing procedures. DMTF shall have no liability to any party implementing such standard, whether such implementation is foreseeable or not, nor to any patent owner or claimant, and shall have no liability or responsibility for costs or losses incurred if a standard is withdrawn or modified after publication, and shall be indemnified and held harmless by any party implementing the standard from any and all claims of infringement by a patent owner for such implementations.
- For information about patents held by third-parties which have notified the DMTF that, in their opinion, such patent may relate to or impact implementations of DMTF standards, visit http://www.dmtf.org/about/policies/disclosures.php.

CONTENTS

1	Scope	7
2	Normative references	7
3	Terms and definitions	7
	3.1 General	7
4	Symbols and abbreviated terms	10
5	Synopsis	10
6	Description	12
	6.1 DMTF class diagram	12
	6.2 Central and scoping class concept	13
	6.2.1 General	13
	6.2.2 Central class methodology	15
	6.2.3 Scoping class methodology	16
	6.3 WBEM server requirements on CIM namespaces	18
	6.3.1 Interop namespace	18
	6.3.2 Implementation namespaces	19
	6.3.3 Relationship between Interop and implementation namespaces	19
	6.3.4 Cross-namespace associations	
7	Implementation	20
	7.1 Features	20
	7.1.1 Feature: CentralClassMethodology	20
	7.1.2 Feature: ScopingClassMethodology	20
	7.1.3 Feature: SoftwareIdentity	20
	7.2 Adaptations	21
	7.2.1 Conventions	21
	7.2.2 Adaptation: RegisteredProfile: CIM_RegisteredProfile	22
	7.2.3 Adaptation: ElementConformsToProfile: CIM_ElementConformsToProfile	24
	7.2.4 Adaptation: ScopingElement: CIM_ManagedElement	
	7.2.5 Adaptation: CentralElement: CIM_ManagedElement	25
	7.2.6 Adaptation: ReferencedProfile: CIM_ReferencedProfile	25
	7.2.7 Adaptation: ReferencedRegisteredProfile: CIM_RegisteredProfile	26
	7.2.8 Adaptation: SoftwareIdentity: CIM_SoftwareIdentity	27
	7.2.9 Adaptation: ElementSoftwareIdentity: CIM_ElementSoftwareIdentity	28
8	Use cases and state descriptions	
	8.1 State description: SimpleStateDescription	
	8.2 Use case: RetrieveProfileInformationForComputerSystem	
	8.3 Use case: RetrieveProfileVersionForFan	34
	8.4 Use case: RetrieveProfileVersionForPowerSupply	35
	8.5 Use case: AlgorithmForRetrievingProfileInformation	35
	8.6 Use case: DetermineConformingInstances	37
	8.7 Use case: AlgorithmForDeterminingAdvertisedProfiles	39

ı	Profile Registration Profile	DSP1033
	8.8 Use case: AlgorithmForDeterminingTopLevelProfiles	39
	8.9 Use case: DetermineCentralInstancesForFan	40
	8.10 Use case: DetermineCentralInstancesForPowerSupply	40
	8.11 Use case: AlgorithmForDeterminingCentralInstancesOfProfile	41
	8.12 Use case: AlgorithmForDeterminingCentralOrScoping	42
	8.13 State description: PeerComponentProfileStateDescription	43
	8.14 State description: ProfileComplianceHierarchyStateDescription	44
	8.15 State description: ProfileDerivationStateDescription	44
²⁰ I	Figures	
F	Figure 1 – DMTF class diagram	12
F	Figure 2 – Central class methodology example	16
F	Figure 3 – Scoping class methodology example	17
F	Figure 4 – Simple object diagram	33
F	Figure 5 – Redundant fans object diagram	38
F	Figure 6 – Referencing component profiles object diagram	43
F	Figure 7 – Profile compliance hierarchy object diagram	44
F	Figure 8 – Object diagram for profile derivation	45
21	Tables	
-	Table 1 – Profile references	11
-	Table 2 – Features	11
-	Table 3 – Adaptations	11
-	Table 4 – Use cases and state descriptions	11
-	Table 5 – RegisteredProfile: Element requirements	22
-	Table 6 – ElementConformsToProfile: Element requirements	24
-	Table 7 – CentralElement: Element requirements	25
-	Table 8 – ReferencedProfile: Element requirements	26
-	Table 9 – ReferencedRegisteredProfile: Element requirements	27
-	Table 10 – SoftwareIdentity: Element requirements	28
-	Table 11 – ElementSoftwareIdentity: Element requirements	29
-	Table 12 – Profiles in the SimpleStateDescription scenario	30
-	Table 13 – Adaptations in the SimpleStateDescription scenario	30
-	Table 14 – Profile related implementation parts in the SimpleStateDescription scenario	31
-	Table 15 – Implemented classes in the SimpleStateDescription scenario	31
-	Table 16 – Change log	46
22		

Foreword

This document was prepared by the DMTF Architecture Working Group

DMTF is a not-for-profit association of industry members dedicated to promoting enterprise and systems management and interoperability. For information about the DMTF, see http://www.dmtf.org.

Acknowledgements

- DMTF acknowledges the following individuals for their contributions to this document:
- Andreas Maier, IBM (editor of this version)
- Jim Davis, WBEM Solutions
- George Ericson, EMC
- Steve Hand, Symantec
- Jon Hass, Dell Inc. (editor of prior versions)
- John Leung, Intel
- Aaron Merkin, IBM
 - Khachatur Papanyan, Dell
- Christina Shaw, Hewlett-Packard Company
- Paul von Behren, Symantec
- Mike Walker, IBM

33

Introduction

- This document defines the CIM model for discovering implemented profiles in a managed environment. The information in this document is intended to be sufficient for a provider or consumer of this data to identify unambiguously the classes, properties, methods, and values that need to be instantiated and manipulated.
- The target audience for this specification is implementers who are writing CIM-based providers or consumers of management interfaces that represent the components described in this document.

Document conventions

40

43

44 45

46

41 Typographical conventions

- The following typographical conventions are used in this document:
 - Document titles are marked in italics.
 - Important terms that are used for the first time are marked in *italics*.
 - Terms include a link to the term definition in the "Terms and definitions" clause, enabling easy navigation to the term definition.

OCL usage conventions

- Constraints in this document are specified using OCL (see OCL 2.0).
- 48 OCL statements are in monospaced font.

Deprecated material

- Deprecated material is not recommended for use in new development efforts. Existing and new implementations may use this material, but they shall move to the favored approach as soon as possible. CIM services shall implement any deprecated elements as required by this document in order to achieve backwards compatibility. Although CIM clients may use deprecated elements, they are directed to use the favored elements instead.
- Deprecated material should contain references to the last published version that included the deprecated material as normative material and to a description of the favored approach.
- 52 The following typographical convention indicates deprecated material:

DEPRECATED

54 Deprecated material appears here.

DEPRECATED

In places where this typographical convention cannot be used (for example, tables or figures), the "DEPRECATED" label is used alone.

53

Profile Registration Profile

58

1 Scope

59 The capa

The Profile Registration profile extends the management capabilities of referencing profiles by adding the capabilities to advertise conformance of the implementation to the referencing profiles, and to discover instances for which conformance to the referencing profile is advertised.

60

2 Normative references

- The following referenced documents are indispensable for the application of this document. For dated or versioned references, only the edition cited (including any corrigenda or DMTF update versions) applies. For references without a date or version, the latest published edition of the referenced document (including any corrigenda or DMTF update versions) applies.
- DMTF DSP0004, CIM Infrastructure Specification 2.7, http://www.dmtf.org/standards/published_documents/DSP0004_2.7.pdf
- DMTF DSP0223, Generic Operations 1.0, http://www.dmtf.org/standards/published_documents/DSP0223_1.0.pdf
- DMTF DSP1001, Management Profile Specification Usage Guide 1.1, http://www.dmtf.org/standards/published_documents/DSP1001_1.1.pdf
- DMTF DSP1023, Software Inventory Profile 1.0, http://www.dmtf.org/standards/published_documents/DSP1023_1.0.pdf
- OMG formal/06-05-01, *Object Constraint Language 2.0*, http://www.omg.org/spec/OCL/2.0/
- ISO/IEC Directives, Part 2, *Rules for the structure and drafting of International Standards*, http://isotc.iso.org/livelink/livelink?func=Il&objId=4230456&objAction=browse&sort=subtype

68

3 Terms and definitions

In this document, some terms have a specific meaning beyond the normal English meaning. Those terms are defined in this clause.

70

3.1 General

- The terms "shall" ("required"), "shall not", "should" ("recommended"), "should not" ("not recommended"), "may", "need not" ("not required"), "can" and "cannot" in this document are to be interpreted as described in ISO/IEC Directives, Part2, Annex H. The terms in parenthesis are alternatives for the preceding term, for use in exceptional cases when the preceding term cannot be used for linguistic reasons. Note that ISO/IEC Directives, Part2, Annex H specifies additional alternatives. Occurrences of such additional alternatives shall be interpreted in their normal English meaning in this document.
- The terms "clause", "subclause", "paragraph", "annex" in this document are to be interpreted as described in ISO/IEC Directives, Part2, Clause 5.

The terms "normative" and "informative" in this document are to be interpreted as described in ISO/IEC Directives, Part2, Clause 3. In this document, clauses, subclauses or annexes indicated with "(informative)" as well as notes and examples do not contain normative content.

The terms defined in <u>DSP0004</u>, <u>DSP0223</u>, and <u>DSP1001</u> apply to this document.

- 74 The following additional terms are defined in this document.
- ⁷⁵ **3.2**
- 76 autonomous profile
- a profile that addresses an autonomous and self-contained management domain. For a complete definition, see <u>DSP1001</u>.
- DSP1001 defines that in autonomous profiles, the central class adaptation and scoping class adaptation are the same. Thus, autonomous profiles cannot be scoped by other profiles. With the exception of this profile, autonomous profiles do not need to be referenced in order to be implemented, and can therefore be implemented alone. Autonomous profiles may reference component profiles and autonomous profiles (including themselves) and may scope component profiles. See also term "component profile".
- 79 3.3
- 80 central class adaptation

a class adaptation whose instances act as an algorithmic focal point for advertising conformance of an implementation to a profile. For a more general definition, see <u>DSP1001</u>. See also term "scoping class adaptation".

- 81 3.4
- 82 central class methodology

an algorithm for advertising profile conformance that uses the central instances of the registered profile as an algorithmic focal point. For a complete definition, see 6.2.2. See also term "scoping class methodology".

- 83 3.5
- 84 central element

the managed object type modeled by a central class adaptation. See also term "scoping element".

- 85 **3.6**
- 86 central instance

an instance of the central class adaptation. See also term "scoping instance".

- 87 **3.7**
- 88 component profile
- 89 a profile that addresses a subset of a management domain. For a complete definition, see <u>DSP1001</u>.
- DSP1001 defines that in component profiles, the central class adaptation and scoping class adaptation are not the same. Component profiles need to be scoped by one or more scoping profiles to be implemented, and can be implemented only together with one of their scoping profiles. Component profiles may reference autonomous profiles and component profiles (including themselves) and may scope other component profiles. See also term "autonomous profile".
- 91 3.8
- 92 Interop namespace
- a role of a CIM namespace for the purpose of providing a common and well-known place for clients to discover modeled entities, such as the profiles to which an implementation advertises conformance. The

term is also used for namespaces that assume that role. For a complete definition, see 6.3.1. See also term "implementation namespace".

- 94 3.9
- 95 implementation namespace
- a role of a CIM namespace for the purpose of providing a place for CIM objects for which no specific namespace requirements are defined. The term is also used for namespaces that assume that role. For a complete definition, see 6.3.2. See also term "Interop namespace".
- 97 3.10
- 98 profile

a management profile, as defined in DSP1001.

- ⁹⁹ **3.11**
- 100 profile conformance
- 101 conformance of an implementation to one or more profiles, such that the implementation satisfies the rules for *full implementation conformance* defined in subclause 5.2.2 of <u>DSP1001</u>.
- ¹⁰² **3.12**
- 103 referenced profile

a profile that is referenced by a profile that lists it in its profile references table. For a complete definition, see subclause 7.9.1 of <u>DSP1001</u>.

- ¹⁰⁴ 3.13
- 105 referencing profile

a profile that references a profile by listing it in its profile references table. For a complete definition, see subclause 7.9.1 of DSP1001.

- ¹⁰⁶ 3.14
- 107 registered profile
- a profile to which an implementation advertises conformance. Before version 1.1 of this profile, registered profiles were termed "subject profiles" (that term is now deprecated).
- ¹⁰⁹ **3.15**
- 110 scoping class adaptation

a class adaptation that acts as an algorithmic focal point for advertising conformance of an implementation to a profile when using the scoping class methodology. For a more general definition, see <u>DSP1001</u>. See also term "central class adaptation".

- ¹¹¹ 3.16
- 112 scoping class methodology

an algorithm for advertising profile conformance that uses the scoping instances of the registered profile as an algorithmic focal point. For a complete definition, see 6.2.3. See also term "central class methodology".

- ¹¹³ **3.17**
- scoping element

the managed object type modeled by a scoping class adaptation. See also term "central element".

- ¹¹⁵ **3.18**
- 116 scoping instance

an instance of the scoping class adaptation. See also term "central instance".

- ¹¹⁷ 3.19
- 118 scoping path

an association traversal path between the central class adaptation and the scoping class adaptation. For a complete definition, see <u>DSP1001</u>.

- ¹¹⁹ 3.20
- scoping profile
- a profile that provides a scope to a scoped profile by defining a central class adaptation that is based on the scoping class adaptation defined in the scoped profile. For a complete definition, see <u>DSP1001</u>.
- 122 **3.21**
- subject profile
- DEPRECATED: The term "subject profile" has been deprecated in version 1.1 of this profile, because its meaning as defined in this profile was different from the meaning as defined in DSP1001.
- 125 Use the term "registered profile" instead.

126

4 Symbols and abbreviated terms

- The abbreviations defined in DSP0004, DSP0223, and DSP1001 apply to this document.
- 128 This document does not define any additional abbreviations.

129

5 Synopsis

- 130 **Profile name:** Profile Registration
- 131 **Version:** 1.1.0
- 132 **Organization:** DMTF
- 133 **Abstract indicator:** False
- 134 **Profile type:** Autonomous
- 135 Schema: DMTF CIM 2.22
- 136 Central class adaptation: RegisteredProfile
- 137 **Scoping class adaptation:** RegisteredProfile
- The Profile Registration profile extends the management capabilities of referencing profiles by adding the capabilities to advertise and discover conformance of the implementation to the referencing profiles.
- For historical reasons, the scoping and central class adaptations of the Profile Registration profile are the same. Thus, it is an autonomous profile. Nonetheless, it cannot be implemented on its own, but only in context of its referencing profiles.
- Table 1 identifies the profile references defined in this profile.

144

145

146

147

Table 1 - Profile references

Profile reference name	Profile name	Organi- zation	Version	Relation- ship	Description
SelfPRP	Profile Registration	DMTF	1.1	I Mandatory	Used to advertise conformance of the implementation to this profile.
RefPRP	Profile Registration	DMTF	1.1	Mandatory	Used to advertise conformance of the implementation to a profile referenced by the registered profile.

Table 2 identifies the features defined in this profile.

Table 2 – Features

Feature	Requirement	Description
CentralClassMethodology	ConditionalExclusive	See 7.1.1.
ScopingClassMethodology	ConditionalExclusive	See 7.1.2.
SoftwareIdentity	Optional	See 7.1.3.

Table 3 identifies the class adaptations defined in this profile.

Table 3 – Adaptations

Adaptation	Elements	Requirement	Description		
Instantiated, embedded and abstract adaptations					
RegisteredProfile CIM_RegisteredProfile Mandatory			See 7.2.2.		
ElementConformsToProfile	CIM_ElementConformsToProfile	ConditionalExclusive	See 7.2.3.		
ScopingElement	CIM_ManagedElement	See derived adaptations	See 7.2.4.		
CentralElement	CIM_ManagedElement	See derived adaptations	See 7.2.5.		
ReferencedProfile	CIM_ReferencedProfile	ConditionalExclusive	See 7.2.6.		
ReferencedRegisteredProfile	CIM_RegisteredProfile	ConditionalExclusive	See 7.2.7.		
SoftwareIdentity	CIM_SoftwareIdentity	Conditional	See 7.2.8.		
ElementSoftwareIdentity	CIM_ElementSoftwareIdentity	Conditional	See 7.2.9.		
Indications and exceptions					
This profile does not define any such adaptations.					

Table 4 identifies the use cases and state descriptions defined in this profile.

Table 4 – Use cases and state descriptions

Name	Description
State description: SimpleStateDescription	See 8.1.
Use case: RetrieveProfileInformationForComputerSystem	See 8.2.
Use case: RetrieveProfileVersionForFan	See 8.3.
Use case: RetrieveProfileVersionForPowerSupply	See 8.4.
Use case: AlgorithmForRetrievingProfileInformation	See 8.5.
Use case: DetermineConformingInstances	See 8.6.
Use case: AlgorithmForDeterminingAdvertisedProfiles	See 8.7.

Name	Description
Use case: AlgorithmForDeterminingTopLevelProfiles	See 8.8.
Use case: DetermineCentralInstancesForFan	See 8.9.
Use case: DetermineCentralInstancesForPowerSupply	See 8.10.
Use case: AlgorithmForDeterminingCentralInstancesOfProfile	See 8.11.
Use case: AlgorithmForDeterminingCentralOrScoping	See 8.12.
State description: PeerComponentProfileStateDescription	See 8.13.
State description: ProfileComplianceHierarchyStateDescription	See 8.14.
State description: ProfileDerivationStateDescription	See 8.15.

149

151

6 Description

6.1 DMTF class diagram

The DMTF class diagram (see <u>DSP1001</u>) in Figure 1 shows all class adaptations defined in this profile, and relevant class adaptations from referenced profiles. Adaptation names are shown in parenthesis if they differ from the class names without schema prefix.

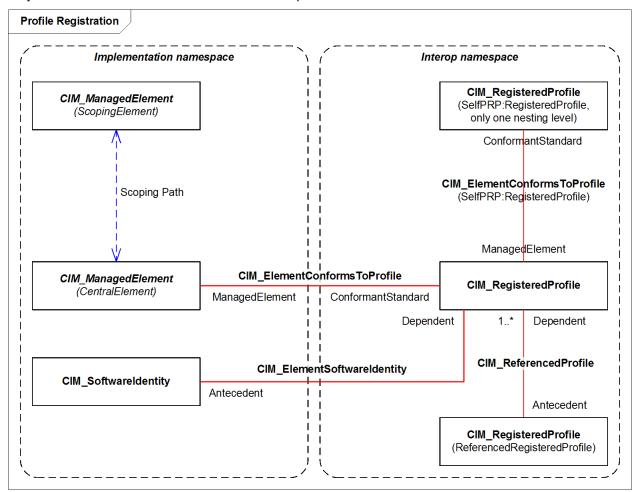


Figure 1 - DMTF class diagram

Registered profiles (that is, profiles to which an implementation advertises conformance) are represented by instances of the RegisteredProfile adaptation in the Interop namespace.

- As defined in 6.3, the roles of an Interop namespace and of an implementation namespace can be assumed by different namespaces or by the same namespace. Figure 1 shows the case of different namespaces. If these namespaces are different, the class adaptations shown in the Interop namespace may also be implemented in the implementation namespace (that is, they appear in both namespaces).
- The RegisteredProfile class adaptation is the central and scoping class adaptation of this profile.
- The central and scoping elements of the registered profile are represented by instances of the CentralElement and ScopingElement adaptation, respectively.
- 157 If the ElementConformsToProfile adaptation is implemented, the registered profile supports the central class methodology; otherwise, it supports the scoping class methodology. For a complete definition, see 6.2.
- If the registered profile references any profiles, these referenced profiles are represented by instances of the ReferencedRegisteredProfile class adaptation. These instances are associated via the ReferencedProfile association adaptation to the instances of the RegisteredProfile class adaptation that represent the referencing profile.
- The referenced profiles also advertise their profile conformance through this profile.
- If the registered profile is a component profile, it has a scoping profile. Conformance of an implementation to the scoping profile is also advertised through a use of this profile. This configuration is not shown in the diagram; the diagram only shows how this profile is used by the registered profile. A use of this profile for advertising conformance of an implementation to the scoping profile results from the fact that the scoping profile references this profile as well, so it is on the role of a registered profile and the diagram is simply applied another time using that role.
- An implementation that conforms to this profile can also advertise that conformance. The resulting profile reference is named "SelfPRP" in Table 1; and that use of this profile is shown in Figure 1 as "SelfPRP::Profile Registration". This is only possible one level deep, so that the RegisteredProfile instance representing conformance to this profile is not subject to further advertisement.
- The SoftwareIdentity and ElementSoftwareIdentity adaptations provide support for representing the software identity of the implementation that conforms to the registered profile; they are part of the SoftwareIdentity feature.

6.2 Central and scoping class concept

164 **6.2.1 General**

- Profiles typically define constraints and behavioral requirements for more than one CIM schema class. The usages of CIM schema classes in the context of a profile are termed *adaptations* (see <u>DSP1001</u>). For an implementation to conform to a profile, each of the CIM elements for which the profile defines constraints and behavioral requirements needs to conform to these constraints and behavioral requirements. Because profiles also define which entities in the managed environment are represented by the model entities, conformance to a profile cannot only be limited to *interface conformance* (see <u>DSP1001</u>), but needs to include those mapping aspects as well. Therefore, an implementation conforms to a profile, if it satisfies the rules for *full implementation conformance* defined in 5.2.2 of <u>DSP1001</u>.
- This profile establishes the concepts of a *central class adaptation* and a *scoping class adaptation* that allow a client to perform the following tasks:
 - to find the CIM instances that conform to the registered profile, given the RegisteredProfile instance representing the registered profile

167

- to find for a given CIM instance the RegisteredProfile instance (or instances) representing the registered profile (or profiles), to which conformance is advertised
- The *central class adaptation* of a profile acts as an algorithmic focal point for all adaptations defined by that profile. The central class adaptation also represents the boundary for clients between using a generic discovery mechanism and using a priori knowledge about the profile, as follows:
 - Navigation between the RegisteredProfile instance representing a registered profile and its central instances is defined in this profile with *profile advertisement methodologies*; these do not require clients to have a priori knowledge about the particular profile.
 - Traversal between the central instances of a registered profile and the instances of adaptations
 defined by that profile requires clients to have a priori knowledge about the profile; this profile
 does not define generic mechanisms for that purpose.
- Implementations that conform to multiple profiles and implementations that conform to profiles and in addition implement schema classes outside of the context of any profile deserve particular attention by clients, when navigating the network of instances, because it is possible that instances of a particular class conform to different profiles or to no profile. This often requires clients to have a priori knowledge about the way these multiple profiles and schema classes have been combined in the implementation.
- The *scoping class adaptation* of a profile is used for discovering the central instances indirectly, in cases where there are many central instances to be expected.
- In autonomous profiles, the central class adaptation and the scoping class adaptation are the same adaptation (see <u>DSP1001</u>), with the same set of instances.
- This profile defines two profile advertisement methodologies through which an implementation can advertise conformance to a particular profile, and through which clients can navigate between the RegisteredProfile instance representing the registered profile and its central instances:
 - The first methodology is termed central class methodology; it is characterized by a direct ElementConformsToProfile association adaptation between the CentralElement and the RegisteredProfile adaptation. This means, every central instance is directly associated with the RegisteredProfile instance representing the registered profile.
 - See 6.2.2 for more information about the central class methodology.
 - The second methodology is termed scoping class methodology; it uses the ElementConformsToProfile association adaptation only between the ScopingElement adaptation of the registered profile and the RegisteredProfile adaptation of the scoping profile. As a result, the central instances of the registered profile are not directly associated through the ElementConformsToProfile adaptation to instances of the RegisteredProfile adaptation that represent the registered profile.
 - The ScopingElement adaptation of the registered profile binds to the CentralElement adaptation of the scoping profile, so this profile advertisement methodology basically delegates the traversal of the ElementConformsToProfile association adaptation to the scoping profile.
 - This delegation may happen across multiple levels of scoping profiles, until some scoping profile finally implements the central class methodology. It is typical (but not required) that that final scoping profile is an autonomous profile.
 - See 6.2.3 for more information about the scoping class methodology.
- Use of the central class and scoping class methodologies are mutually exclusive for a specific registered profile version; exactly one of these methodologies shall be implemented.

171

177

178

180

181

182

The decision about implementing central class methodology or scoping class methodology should be left to the implementation; that is, profiles should not require one or the other profile advertisement methodology to be implemented.

- In situations where implementations have small footprint requirements and want to reduce the number of instances or in situations where the implementation is monolithic and only a single version of each profile is used, the implementation may use the scoping class methodology to reduce the number of necessary ElementConformsToProfile instances.
- In situations where implementations use multiple versions of the same profile (for example, when multivendor providers are integrated into a single WBEM server), the central class methodology is recommended, because it provides unambiguous relationships through ElementConformsToProfile instances between central instances and the RegisteredProfile instances representing the registered profiles with their versions.
- For autonomous profiles, the scoping class methodology gets reduced to become the same as the central class methodology, because scoping element and central element are the same.
- An implementation that conforms to multiple versions of a particular registered profile may use different methodologies for each profile version, as long as the scoping class methodology is used for no more than one of the profile versions. The reason for this restriction is that with more than one use of the scoping class methodology, it is not possible to find out which subset of the central instances are related to which version of the registered profile.
- An example of this situation could be a system with two network interface cards, each from a different vendor, and the parts of the overall implementation contributed by each vendor conform to different versions of the Ethernet Port Profile. This example also shows that in multi-vendor environments, it may be difficult to coordinate the choice of profile advertisement methodology. Using the central class methodology puts an implementation on the safe side in multi-vendor environments.
- This profile defines no mechanisms for explicitly advertising which methodology has been used. The methodology that was used can be ascertained by testing whether a central instance of the registered profile is referenced by an ElementConformsToProfile instance. Determining the methodology by testing whether the RegisteredProfile instance representing the registered profile is referenced by an ElementConformsToProfile instance only works when it is also ascertained that there is at least one central instance of the registered profile.

6.2.2 Central class methodology

- The central class profile advertisement methodology (or short: central class methodology) is based on a straightforward approach whereby every CentralElement instance (representing the central instances of a registered profile) is associated through ElementConformsToProfile with a RegisteredProfile instance that represents the registered profile and version to which the profile implementation advertises conformance.
- This profile advertisement methodology is straightforward because clients only need to traverse the ElementConformsToProfile association adaptation from or to the profile's CentralElement instance to ascertain the profiles to which the implementation advertises conformance.
- 195 Using this profile advertisement methodology is covered by the CentralClassMethodology feature.
- Figure 2 is an object diagram (showing unnamed instances with their top-level class adaptation names) that provides an example of the central class methodology of advertising profile conformance. In the figure, the dotted line bi-directional arrows represent the ability of a client to traverse the ElementConformsToProfile association adaptation in the following ways:
 - from a central instance of the registered profile to the RegisteredProfile instance that represents that profile. Note that a particular CIM instance can act as a central instance for more than one profile.

Version 1.1.0b

• from a RegisteredProfile instance that represents a registered profile to the central instances of that profile.

In both cases, the traversal of the ElementConformsToProfile adaptation typically will be across namespaces; that is not represented in Figure 2 but is described in 6.3.4.

In Figure 2, the ComputerSystem, Fan, and Sensor adaptations are defined in respective profiles; they are all central elements in these profiles and are therefore based on the CentralElement adaptation defined in this profile. The RegisteredProfile instances represent these three profiles. It is furthermore assumed that for the purposes of this example, that the Sensors profile is implemented for some system level sensor (and not for a fan sensor).

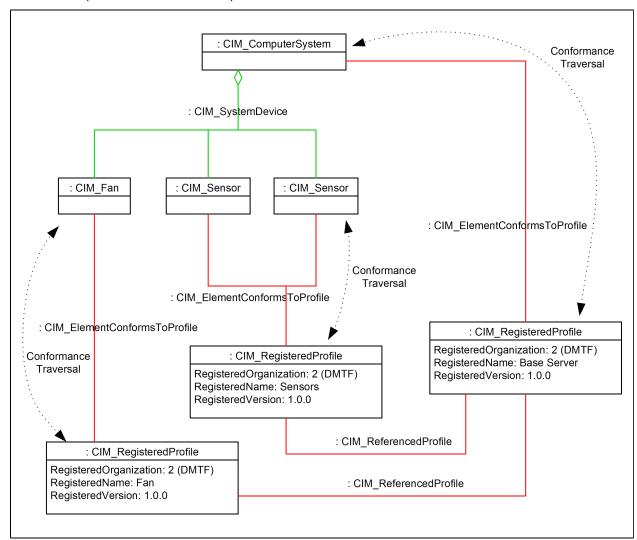


Figure 2 - Central class methodology example

6.2.3 Scoping class methodology

The scoping class profile advertisement methodology (or short: scoping class methodology) is an approach characterized by the use of the ElementConformsToProfile association adaptation not between the central instances of a registered profile and a RegisteredProfile instance that represents that

204

200

207

registered profile, but instead by having that association adaptation at the next scoping profile that uses the central class methodology for itself.

205 Using this profile advertisement methodology is part of the ScopingClassMethodology feature.

Figure 3 is an object diagram (showing unnamed instances with their top-level class adaptation names) that provides an example of the scoping class methodology of advertising profile conformance with one level of scoping profiles.

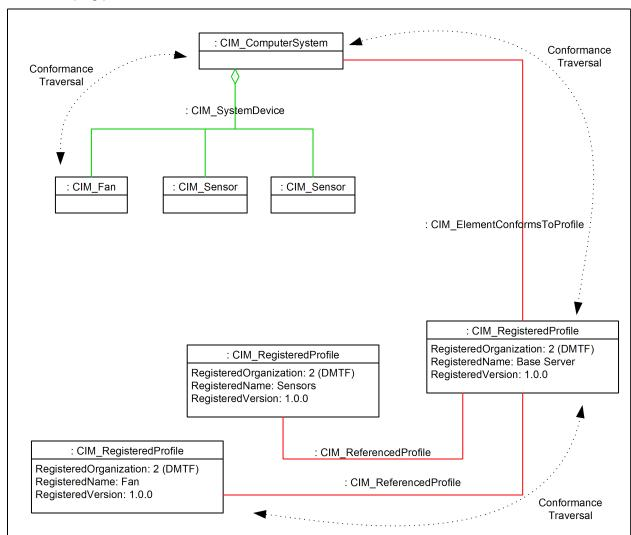


Figure 3 – Scoping class methodology example

208209

In Figure 3, a client may traverse from a Fan instance to its scoping instance (the ComputerSystem instance) through the SystemDevice association adaptation, following the scoping path defined in the Example Fan profile. Because the ComputerSystem instance is referenced by ElementConformsToProfile instances, the client knows that the corresponding profile has used the central class methodology, and can now traverse ElementConformsToProfile to a RegisteredProfile instance that represents the Example Base Server profile, version 1.0.0, which is the scoping profile of the Example Fan profile. Finally, ReferencedProfile is traversed to a RegisteredProfile instance that represents the Example Fan profile, version 1.0.0, to which the implementation is advertising conformance.

The client may reverse this traversal and start from the RegisteredProfile instance that represents the Example Fan profile to get to the instance(s) of Fan.

- The concept is in both cases that the client navigates up the scoping profile hierarchy to the level where a scoping profile uses the central class methodology (as indicated by the presence of instances of the ElementConformsToProfile association adaptation), and then traverses from the element side to the profile side or vice versa, and then navigates down the scoping profile hierarchy the same number of steps.
- In both cases, the traversal of the ElementConformsToProfile adaptation typically will be across namespaces; that is not represented in Figure 3 but is described in 6.3.4.
- In Figure 3, the ComputerSystem, Fan, and Sensor adaptations are defined in respective profiles; they are all central elements in these profiles and are therefore implicitly based on the CentralElement adaptation defined in this profile. The RegisteredProfile instances represent these three profiles.

6.3 WBEM server requirements on CIM namespaces

- This subclause defines the roles of Interop namespace and implementation namespace for CIM namespaces, and related implementation requirements for WBEM servers.
- Some of these concepts and requirements have a more general scope than this profile. For example, the concept of an Interop namespace is also used by other profiles (e.g., <u>DSP1054</u>) or by WBEM SLP discovery (see <u>DSP0206</u>). Another such example is the concept of cross-namespace associations.

6.3.1 Interop namespace

- 218 *Interop namespace* is a role of a CIM namespace for the purpose of providing a common and well-known place for clients to discover modeled entities, such as the profiles to which an implementation advertises conformance.
- A WBEM server shall implement exactly one CIM namespace that assumes the role of an Interop namespace; that namespace is also called the Interop namespace.
- 220 A WBEM server shall expose its Interop namespace by using the namespace name:
- 221 interop

214

217

222

DEPRECATED

- A WBEM server may expose its Interop namespace using the following alternative namespace name, instead of using the "interop" namespace name:
- 224 root/interop
- The use of this alternative namespace name is not preferred and has been deprecated in version 1.1 of this profile.
- Note that clients need to be prepared to deal with any one of these two namespace names.

227 **DEPRECATED**

A WBEM server may expose its Interop namespace by using additional implementation-defined namespace names that are not one of the namespace names described previously in this subclause. This accommodates WBEM server implementations that support namespace alias names. The client-visible appearance of such a WBEM server is that it exposes multiple distinct Interop namespaces, each with a distinct set of CIM objects (where these sets are equal, except for different CIM object paths).

DEPRECATED

- The use of leading slash (/) characters in Interop namespace names is deprecated.
- Older WBEM implementations may have considered the slash separator character in a CIM object path URI to be part of the namespace name and thus exposed the namespace name (e.g., in the Name property of CIM_Namespace) with a leading slash character. Version 1.0 of this profile permitted a leading slash character in the name of the Interop namespace. DSP0004 does not permit namespace names to begin with a slash. Therefore, version 1.1 of this profile has deprecated the use of leading slash characters in the name of the Interop namespace.
- 232 Producers of Interop namespace names should not create a leading slash character in the Interop namespace name. Consumers of Interop namespace names shall ignore a leading slash character in Interop namespace names when processing them (e.g., for comparison or identification purposes).

DEPRECATED

233

234

238

6.3.2 Implementation namespaces

- *Implementation namespace* is a role of a CIM namespace for the purpose of providing a place for CIM objects for which no specific namespace requirements are defined.
- A WBEM server shall implement one or more CIM namespaces that assume the role of an implementation namespace; each such namespace is also called an implementation namespace.
- The names of implementation namespaces are implementation-defined.

6.3.3 Relationship between Interop and implementation namespaces

- A CIM namespace of a WBEM server may play the roles of an implementation namespace and of an Interop namespace at the same time.
- Thus, a simple implementation of a WBEM server can expose a single CIM namespace that plays both roles. Of course, that single CIM namespace needs to satisfy the requirements for its name as defined in 6.3.1.
- A typical implementation of a WBEM server will expose a single Interop namespace and multiple implementation namespaces, each of which is a distinct namespace implementation.
- 242 The part of an implementation that conforms to a particular single profile may span multiple namespaces, including multiple implementation namespaces.

6.3.4 Cross-namespace associations

- Some association adaptations defined in this profile may cross CIM namespaces (within the same WBEM server).
- Associations that cross CIM namespaces shall be instantiated in both namespaces. The rationale for this is to support association traversal from either namespace to the other.
- Each of these association instances shall have their creation class exist in the same namespace as the association instance. The versions of these association classes in each of the two namespaces may be different; this is needed in order to allow that the implementation namespaces within a WBEM server can be used for objects from different versions of the CIM schema.

7 Implementation

7.1 Features

249

252

256

258

261

265

267

7.1.1 Feature: CentralClassMethodology

- Implementing this feature for a registered profile provides support for advertising conformance of an implementation to that registered profile using the central class methodology. For details, see 6.2.2.
- 251 The requirement level for this feature is conditional exclusive, with the following condition:

The following is NOT true:

- The ScopingClassMethodology feature is implemented.
- 253 This feature can be made available to clients at the granularity of RegisteredProfile instances.
- 254 It can be concluded that the feature is available for a RegisteredProfile instance if:
 - At least one ElementConformsToProfile instance exists that references the RegisteredProfile instance representing the registered profile. This discovery mechanism only works if at least one central instance exists and if all implementations of the registered profile use the same methodology.
- Otherwise, it can be concluded that the feature is not available.

7.1.2 Feature: ScopingClassMethodology

- Implementing this feature for a registered profile provides support for advertising conformance of an implementation to that registered profile using the scoping class methodology. For details, see 6.2.3.
- The requirement level for this feature is conditional exclusive, with the following condition:

The following is NOT true:

- The CentralClassMethodology feature is implemented.
- This feature can be made available to clients at the granularity of RegisteredProfile instances.
- 263 It can be concluded that the feature is available for a RegisteredProfile instance if:
 - No ElementConformsToProfile instance exists that references the RegisteredProfile instance representing the registered profile. This discovery mechanism only works if at least one central instance exists and if all implementations of the registered profile use the same methodology.
- Otherwise, it can be concluded that the feature is not available.

7.1.3 Feature: SoftwareIdentity

- Implementing this feature for a registered profile provides support for representing the software identity of an implementation that conforms to that profile. That software identity is represented using the SoftwareIdentity adaptation which is associated to the RegisteredProfile adaptation representing conformance to the registered profile via the ElementSoftwareIdentity adaptation.
- A particular SoftwareIdentity instance represents the software identity of one implementation and can be related to one or more registered profiles.
- A particular registered profile can have more than one software identity, each represented by a SoftwareIdentity instance. For example, this can happen if the core functionality of a profile is in one implementation, and a second implementation adds support for an optional feature of that profile.

274

280

282

283

The SoftwareIdentity and ElementSoftwareIdentity adaptations defined in this profile have been designed to conform to the CIM_SoftwareIdentity and CIM_ElementSoftwareIdentity classes, respectively, that are used in the Software Inventory Profile (<u>DSP1023</u>).

- 272 Nevertheless, the Software Identity Profile is not referenced by this profile for several reasons:
 - the Software Identity Profile defines CIM_System as its scoping class, but this profile is an autonomous profile that does not define CIM_System
 - the reference circle between the Software Inventory Profile and this profile would have been complex to handle, particularly considering the usage of this profile by itself
- The disadvantage of this approach is that the conformance of this feature to the Software Identity Profile cannot be discovered by clients. However, it is possible to reuse CIM_SoftwareIdentity instances that are implemented as part of the Software Inventory Profile also for this profile. If that is done, note that the SoftwareIdentity and ElementSoftwareIdentity adaptations define constraints in addition to the CIM_SoftwareIdentity and CIM_ElementSoftwareIdentity classes that are used in the Software Inventory Profile.
- 276 The requirement level for this feature is optional.
- This feature can be made available to clients at the granularity of RegisteredProfile instances.
- 278 It can be concluded that the feature is available for a RegisteredProfile instance if:
 - A SoftwareIdentity instance exists that is associated to the RegisteredProfile instance via the ElementSoftwareIdentity association.
- Otherwise, it can be concluded that the feature is not available.

7.2 Adaptations

7.2.1 Conventions

- This profile defines operation requirements based on <u>DSP0223</u>.
- For adaptations of ordinary classes and of associations, the requirements for operations are defined in adaptation-specific subclauses of subclause 7.2.
- For association traversal operation requirements that are specified only in the elements table of an adaptation (i.e., without operation-specific subclauses), the names of the association adaptations to be traversed are listed in the elements table.
- The default initialization requirement level for property requirements is optional.
- The default modification requirement level for property requirements is optional.
- This profile repeats the effective values of certain Boolean qualifiers as part of property, method parameter, or method return value requirements. The following convention is established: If the name of a qualifier is listed, its effective value is True; if the qualifier name is not listed, its effective value is False. The convention is applied in the following cases:
 - In: indicates that the parameter is an input parameter
 - Out: indicates that the parameter is an output parameter
 - Key: indicates that the property is a key (that is, its value is part of the instance path)
 - Required: indicates that the element value shall be non-Null

293294

290

291

• Null OK: indicates explicitly that the element value may be Null for mandatory, conditional or conditional exclusive properties. This information is not specified as a qualifier in the schema but as an indicator in the profile.

7.2.2 Adaptation: RegisteredProfile: CIM_RegisteredProfile

295

296

302

7.2.2.1 General

- This adaptation models registered profiles (that is, profiles to which an implementation advertises conformance.
- It is important to understand that this adaptation does not model "profile implementations" that could be distinguished within an overall implementation. The overall implementation may be a mix of components from different vendors, each of which may have implemented a profile, but these different parts are not necessarily distinguishable within the overall implementation. Only the conformance of the overall implementation to a profile is modeled with this adaptation.
- The implementation type of this adaptation is instantiated ordinary adaptation.
- 300 The requirement level for this adaptation is mandatory.
- Table 5 identifies the element requirements for this adaptation.

Table 5 - RegisteredProfile: Element requirements

Element	Requirement	Description
Properties		
InstanceID	Mandatory	Key, see schema definition.
RegisteredOrganization	Mandatory	Required, see schema definition.
RegisteredName	Mandatory	Required, see 7.2.2.2.
RegisteredVersion	Mandatory	Required, see schema definition.
AdvertiseTypes	Mandatory	Required, see schema definition.
OtherRegisteredOrganization	Conditional	See 7.2.2.3.
AdvertiseTypeDescriptions	Conditional	See 7.2.2.4.
Operations		
GetInstance()	Mandatory	See <u>DSP0223</u> .
GetClassInstancesWithPath()	Mandatory	See <u>DSP0223</u> .
GetClassInstancePaths()	Mandatory	See <u>DSP0223</u> .
GetAssociatedInstancesWithPath() for ElementConformsToProfile	ConditionalExclusive	See 7.2.2.5.
GetAssociatedInstancePaths() for ElementConformsToProfile	ConditionalExclusive	See 7.2.2.6.
GetAssociatedInstancesWithPath() for ReferencedProfile	ConditionalExclusive	See 7.2.2.7.
GetAssociatedInstancePaths() for ReferencedProfile	ConditionalExclusive	See 7.2.2.8.

7.2.2.2 Property: RegisteredName

The presentation requirement level for this property is mandatory.

303

305	The value shall be the name of the registered profile.
306	7.2.2.3 Property: OtherRegisteredOrganization
307	The presentation requirement level for this property is conditional, with the following condition:
308	The RegisteredOrganization property can potentially have a value of 1 (Other).
309	7.2.2.4 Property: AdvertiseTypeDescriptions
310	The presentation requirement level for this property is conditional, with the following condition:
	The AdvertiseTypes property can potentially have a value of 1 (Other).
311	7.2.2.5 Operation: GetAssociatedInstancesWithPath() for ElementConformsToProfile
312	For general requirements on the implementation of this operation, see <u>DSP0223</u> .
313	The requirement level for this operation is conditional exclusive, with the following condition:
	The CentralClassMethodology feature is implemented.
314	This operation requirement applies when traversing the following association adaptations:
315	ElementConformsToProfile
316	7.2.2.6 Operation: GetAssociatedInstancePaths() for ElementConformsToProfile
317	For general requirements on the implementation of this operation, see <u>DSP0223</u> .
318	The requirement level for this operation is conditional exclusive, with the following condition:
	The CentralClassMethodology feature is implemented.
319	This operation requirement applies when traversing the following association adaptations:
320	ElementConformsToProfile
321	7.2.2.7 Operation: GetAssociatedInstancesWithPath() for ReferencedProfile
322	For general requirements on the implementation of this operation, see <u>DSP0223</u> .
323	The requirement level for this operation is conditional exclusive, with the following condition:
324	This profile is implemented for a profile referenced by the registered profile.
325	This operation requirement applies when traversing the following association adaptations:
326	ReferencedProfile
327	7.2.2.8 Operation: GetAssociatedInstancePaths() for ReferencedProfile
328	For general requirements on the implementation of this operation, see <u>DSP0223</u> .
329	The requirement level for this operation is conditional exclusive, with the following condition:
330	This profile is implemented for a profile referenced by the registered profile.
331	This operation requirement applies when traversing the following association adaptations:
332	ReferencedProfile
333	

7.2.3 Adaptation: ElementConformsToProfile: CIM_ElementConformsToProfile

7.2.3.1 General

334

338

339

340

343

344345

346

349350

This adaptation models the relationship between registered profiles and their central instances.

- The implementation type of this adaptation is instantiated association adaptation.
- The requirement level for this adaptation is conditional exclusive, with the following condition:

The CentralClassMethodology feature is implemented.

- Note that if the CentralClassMethodology feature is not implemented, traversal between RegisteredProfile and CentralElement instances is delegated to the level of the scoping profile, as described in 6.2.
 - Table 6 identifies the element requirements for this adaptation.

Table 6 - ElementConformsToProfile: Element requirements

Element	Requirement	Description		
Properties				
ConformantStandard	Mandatory	Key, see 7.2.3.2.		
ManagedElement	Mandatory	Key, see 7.2.3.3.		
Operations				
GetInstance()	Mandatory	See <u>DSP0223</u> .		

7.2.3.2 Property: ConformantStandard

- The presentation requirement level for this property is mandatory.
- The implementation shall satisfy the following constraints for this reference property:
 - Referenced instances shall be of class adaptation RegisteredProfile.
 - The multiplicity of [0 .. *] defined in the schema is not further constrained.

7.2.3.3 Property: ManagedElement

- The presentation requirement level for this property is mandatory.
- 347 The implementation shall satisfy the following constraints for this reference property:
- Referenced instances shall be of class adaptation CentralElement.
 - The multiplicity of [0 .. *] defined in the schema is not further constrained.

7.2.4 Adaptation: ScopingElement: CIM_ManagedElement

- This adaptation models scoping elements of registered profiles.
- This adaptation shall be (implicitly) applied as a base adaptation to the scoping class adaptation of the registered profile; that is, that adaptation does not need to specify this adaptation is its base adaptation, but is still considered a derived adaptation of this adaptation.
- 353 The implementation type of this adaptation is abstract ordinary adaptation.
- The requirement level for this abstract adaptation is left to be defined in its derived adaptations.

7.2.5 Adaptation: CentralElement: CIM_ManagedElement

7.2.5.1 General

356

362

363

367368

372373

- This adaptation models central elements of registered profiles. Note that <u>DSP1001</u> requires that every DMTF profile references this profile, and requires that referencing profiles base their central class adaptation on this adaptation.
- This adaptation shall be (implicitly) applied as a base adaptation to the central class adaptation of the registered profile; that is, that adaptation does not need to specify this adaptation is its base adaptation, but is still considered a derived adaptation of this adaptation.
- The implementation type of this adaptation is abstract ordinary adaptation.
- The requirement level for this abstract adaptation is left to be defined in its derived adaptations.
- Table 7 identifies the element requirements for this adaptation.

Table 7 – CentralElement: Element requirements

Element	Requirement	Description	
Operations			
GetAssociatedInstancesWithPath() for ElementConformsToProfile	ConditionalExclusive	See 7.2.5.2.	
GetAssociatedInstancePaths() for ElementConformsToProfile	ConditionalExclusive	See 7.2.5.3.	

7.2.5.2 Operation: GetAssociatedInstancesWithPath() for ElementConformsToProfile

- For general requirements on the implementation of this operation, see <u>DSP0223</u>.
- The requirement level for this operation is conditional exclusive, with the following condition:

The CentralClassMethodology feature is implemented.

- This operation requirement applies when traversing the following association adaptations:
 - ElementConformsToProfile

7.2.5.3 Operation: GetAssociatedInstancePaths() for ElementConformsToProfile

- For general requirements on the implementation of this operation, see <u>DSP0223</u>.
- 370 The requirement level for this operation is conditional exclusive, with the following condition:

The CentralClassMethodology feature is implemented.

- This operation requirement applies when traversing the following association adaptations:
 - ElementConformsToProfile

7.2.6 Adaptation: ReferencedProfile: CIM_ReferencedProfile

374 **7.2.6.1 General**

- This adaptation models the relationship between registered profiles and the profiles they reference.
- The implementation type of this adaptation is instantiated association adaptation.
- 377 The requirement level for this adaptation is conditional exclusive, with the following condition:

The ReferencedRegisteredProfile adaptation is implemented.

380

383

384 385

388

389 390

391

Table 8 identifies the element requirements for this adaptation.

Table 8 - ReferencedProfile: Element requirements

Element	Requirement	Description		
Properties				
Antecedent	Mandatory	Key, see 7.2.6.2.		
Dependent	Mandatory	Key, see 7.2.6.3.		
Operations				
GetInstance()	Mandatory	See <u>DSP0223</u> .		

7.2.6.2 Property: Antecedent

- The presentation requirement level for this property is mandatory.
- The implementation shall satisfy the following constraints for this reference property:
 - Referenced instances shall be of class adaptation ReferencedRegisteredProfile.
 - The multiplicity of [0 .. *] defined in the schema is not further constrained.

7.2.6.3 Property: Dependent

- The presentation requirement level for this property is mandatory.
- The implementation shall satisfy the following constraints for this reference property:
 - Referenced instances shall be of class adaptation RegisteredProfile.
 - The multiplicity of [0 .. *] defined in the schema is not further constrained.

7.2.7 Adaptation: ReferencedRegisteredProfile: CIM_RegisteredProfile

7.2.7.1 **General**

- This adaptation models referenced profiles; that is, profiles that are referenced by the registered profile (represented by the RegisteredProfile adaptation instance). The type of profile relationship can be "usage" or "derivation" (see <u>DSP1001</u>).
- This adaptation and the ReferencedProfile adaptation together provide the ability to navigate the relationships between profiles that are advertised. However, the type of relationship is not represented.
- This adaptation is based on the RegisteredProfile adaptation, when applied in context of profiles that are referenced by the registered profile (see the RefPRP profile reference).
- The implementation type of this adaptation is instantiated ordinary adaptation.
- The requirement level for this adaptation is conditional exclusive, with the following condition:

At least one of the following is true:

- The profile relationship type is usage, and the referenced used profile is implemented.
- The profile relationship type is derivation, the referenced base profile is implemented, and conformance to the referenced base profile is intended to be advertised.

As a result, implemented used profiles are required to be advertised, and implemented base profiles are optional to be advertised.

Table 9 identifies the element requirements for this adaptation.

26

404

405

406

407

408 409

410

411 412

413

414 415

416

Table 9 - ReferencedRegisteredProfile: Element requirements

Element	Requirement	Description
Base adaptations		
RefPRP::RegisteredProfile	Mandatory	See RefPRP::RegisteredProfile.
Operations		
GetAssociatedInstancesWithPath() for ReferencedProfile	ConditionalExclusive	See 7.2.7.2.
GetAssociatedInstancePaths() for ReferencedProfile	ConditionalExclusive	See 7.2.7.3.

7.2.7.2 Operation: GetAssociatedInstancesWithPath() for ReferencedProfile

For general requirements on the implementation of this operation, see <u>DSP0223</u>.

The requirement level for this operation is conditional exclusive, with the following condition:

This profile is implemented for a profile referenced by the registered profile.

This operation requirement applies when traversing the following association adaptations:

· ReferencedProfile

7.2.7.3 Operation: GetAssociatedInstancePaths() for ReferencedProfile

For general requirements on the implementation of this operation, see <u>DSP0223</u>.

The requirement level for this operation is conditional exclusive, with the following condition:

This profile is implemented for a profile referenced by the registered profile.

This operation requirement applies when traversing the following association adaptations:

· ReferencedProfile

7.2.8 Adaptation: SoftwareIdentity: CIM_SoftwareIdentity

7.2.8.1 **General**

- This adaptation models the software identity of implementations that conform to the registered profiles represented by RegisteredProfile instances associated via ElementSoftwareIdentity.
- Note that this adaptation has been designed to conform to the CIM_SoftwareIdentity class used in <u>DSP1023</u>.
- The algorithm for version comparison using the MajorVersion, MinorVersion, RevisionNumber, and BuildNumber properties defined in <u>DSP1023</u> shall be used for comparing versions of software identities represented by instances of this adaptation.
- The implementation type of this adaptation is instantiated ordinary adaptation.
- The requirement level for this adaptation is conditional, with the following condition:

The SoftwareIdentity feature is implemented.

Table 10 identifies the element requirements for this adaptation.

Table 10 - SoftwareIdentity: Element requirements

Element	Requirement	Description		
Properties				
InstanceID	Mandatory	Key, see schema definition.		
IsEntity	Mandatory	See schema definition.		
VersionString	Mandatory	See schema definition.		
MajorVersion	Mandatory	See schema definition.		
MinorVersion	Conditional	See 7.2.8.2.		
RevisionNumber	Conditional	See 7.2.8.3.		
BuildNumber	Optional	See schema definition.		
Operations				
GetInstance()	Mandatory	See <u>DSP0223</u> .		
GetClassInstancesWithPath()	Mandatory	See <u>DSP0223</u> .		
GetClassInstancePaths()	Mandatory	See <u>DSP0223</u> .		
GetAssociatedInstancesWithPath() for ElementSoftwareIdentity	Mandatory	See <u>DSP0223</u> .		
GetAssociatedInstancePaths() for ElementSoftwareIdentity	Mandatory	See <u>DSP0223</u> .		
GetReferencingInstancesWithPath() for ElementSoftwareIdentity	Mandatory	See <u>DSP0223</u> .		
GetReferencingInstancePaths() for ElementSoftwareIdentity	Mandatory	See <u>DSP0223</u> .		

7.2.8.2 Property: MinorVersion

The presentation requirement level for this property is conditional, with the following condition:

The RevisionNumber property is implemented.

7.2.8.3 Property: RevisionNumber

The presentation requirement level for this property is conditional, with the following condition:

The BuildNumber property is implemented.

7.2.9 Adaptation: ElementSoftwareIdentity: CIM_ElementSoftwareIdentity

7.2.9.1 General

- This adaptation models the relationship between registered profiles and the software identity of their implementation.
- Note that this adaptation has been designed to conform to the CIM_ElementSoftwareIdentity class used in <u>DSP1023</u>.
- The implementation type of this adaptation is instantiated association adaptation.
- The requirement level for this adaptation is conditional, with the following condition:

The SoftwareIdentity feature is implemented.

Table 11 identifies the element requirements for this adaptation.

434 435

428

Element Requirement Description **Properties** Antecedent Mandatory Key, see 7.2.9.2. Dependent Mandatory Key, see 7.2.9.3. ElementSoftwareStatus See 7.2.9.4. Mandatory **Operations** GetInstance() Mandatory See **DSP0223**. GetClassInstancesWithPath() Mandatory See DSP0223. GetClassInstancePaths() Mandatory See DSP0223.

Table 11 - ElementSoftwareIdentity: Element requirements

437

439

440

442

443

444

445446

447

448

449450

7.2.9.2 Property: Antecedent

- The presentation requirement level for this property is mandatory.
- The implementation shall satisfy the following constraints for this reference property:
 - · Referenced instances shall be of class adaptation SoftwareIdentity.
 - The multiplicity of [0 .. *] defined in the schema is not further constrained.

7.2.9.3 Property: Dependent

- The presentation requirement level for this property is mandatory.
- The implementation shall satisfy the following constraints for this reference property:
 - · Referenced instances shall be of class adaptation RegisteredProfile.
 - The multiplicity of [0 .. *] defined in the schema is constrained to [1 .. *].

7.2.9.4 Property: ElementSoftwareStatus

- The presentation requirement level for this property is mandatory.
- The implementation shall satisfy the following constraint for this property:
 - OCL constraint with context of a ElementSoftwareIdentity instance:

```
inv: self.ElementSoftwareStatus = Set { 2 /* Current */, 6 /* Installed */ }
```

451 Explanation:

The ElementSoftwareStatus array property shall contain the values 2 (Current) and 6 (Installed), in any order.

453

454

455

452

8 Use cases and state descriptions

8.1 State description: SimpleStateDescription

This state description describes a simple scenario in which an implementation conforms to three example profiles, and advertises conformance through this profile (i.e., the Profile Registration profile). In this state description, each implementation of this profile in turn advertises conformance to this profile itself.

458

459

Table 12 lists these four profiles, and their referenced profiles:

Table 12 – Profiles in the SimpleStateDescription scenario

Profile	Profile Type	Referenced Profile	Profile Reference Type	Profile Reference Name
		Profile Registration	Usage	PRP
Example Base Server	Autonomous	Example Fan	Usage	SystemFan
		Example Power Supply	Usage	SystemPowerSupply
Example Fan	Component	Profile Registration	Usage	PRP
Example Power Supply	Component	Profile Registration	Usage	PRP
Drafile Desistration	Autonomous	Profile Registration	Usage	SelfPRP
Profile Registration		Profile Registration	Usage	RefPRP

Table 13 lists the class adaptations defined in the three example profiles and in this profile, to the extent they are relevant for this scenario.

Table 13 – Adaptations in the SimpleStateDescription scenario

Profile	Adaptation	Schema Class	Base Adaptation	Profile Reference Name (of Base Adaptation)	
			ScopingElement (implied)	PRP	
Example Base Server	ComputerSystem (central + scoping element)	CIM_ComputerSystem	CentralElement (implied)	PRP	
			System	SystemFan	
			System	SystemPowerSupply	
	System (scoping element)	CIM_System	ScopingElement (implied)	PRP	
Example Fan	SystemDevice	CIM_SystemDevice			
	Fan (central element)	CIM_Fan	CentralElement (implied)	PRP	
	System (scoping element)	CIM_System	ScopingElement (implied)	PRP	
Example Power Supply	SystemDevice	CIM_SystemDevice			
r ono. Cappiy	PowerSupply (central element)	CIM_PowerSupply	CentralElement (implied)	PRP	
Profile Registration	RegisteredProfile		ScopingElement (implied)	SelfPRP	
	(central + scoping element)	CIM_RegisteredProfile	CentralElement (implied)	SelfPRP	
	ElementConformsToProfile	CIM_ElementConformsToProfile			
	ScopingElement	CIM_ManagedElement			
	CentralElement	CIM_ManagedElement			
	ReferencedProfile	CIM_ReferencedProfile			
	ReferencedRegisteredProfile	CIM_RegisteredProfile	RegisteredProfile	RefPRP	

Table 14 lists the parts of the overall implementation that corresponds to the four profiles in the scenario, along with their profile implementation context and implemented advertisement methodology (in this example). The profile implementation context of each such part is defined by the profile reference in the

462

463

464

referencing profile, and is stated as a path of named profile references relative to the top-level Example Base Server profile.

Table 14 – Profile related implementation parts in the SimpleStateDescription scenario

Profile Corresponding to the Implementation Part	Profile Implementation Context	Implemented Advertisement Methodology
Example Base Server	N/A (top-level)	central class methodology
Example Fan	SystemFan	central class methodology
Example Power Supply	SystemPowerSupply	scoping class methodology
Profile Registration	PRP	central class methodology
Profile Registration	SystemFan::PRP	central class methodology
Profile Registration	SystemPowerSupply::PRP	central class methodology
Profile Registration (1)	PRP::SelfPRP, SystemFan::PRP::SelfPRP, SystemPowerSupply::PRP:: SelfPRP	central class methodology

Note (1): This implementation uses an optimization for the implementation parts that correspond to this profile. The optimization uses one single RegisteredProfile instance to advertise conformance for all three parts; such optimizations are described in <u>DSP1001</u>.

Table 15 lists the implemented classes for this scenario.

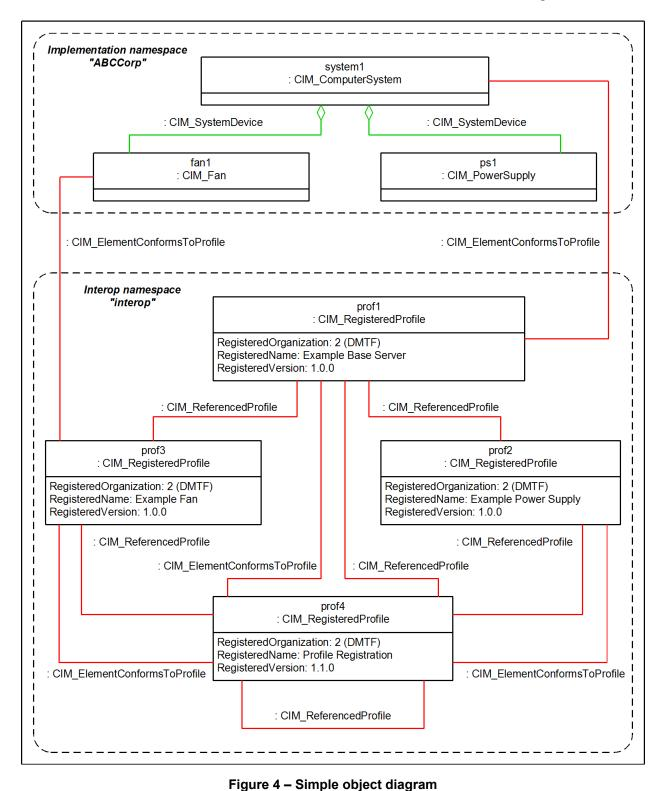
Table 15 – Implemented classes in the SimpleStateDescription scenario

Implemented Class	Adaptation	Profile defining the Adaptation	Implementation Context for the Adaptation
	ComputerSystem	Example Base Server	Example Base Server
	ScopingElement (implied)	Profile Registration	Example Base Server :: PRP
	CentralElement (implied)	Profile Registration	Example Base Server :: PRP
CIM_ComputerSystem	System	Example Fan	Example Base Server :: SystemFan
	ScopingElement (implied)	Profile Registration	Example Base Server :: SystemFan :: PRP
	System	Example Power Supply	Example Base Server :: SystemPowerSupply
	ScopingElement (implied)	Profile Registration	Example Base Server :: SystemPowerSupply :: PRP
CIM_SystemDevice (for CIM_Fan)	SystemDevice	Example Fan	Example Base Server :: SystemFan
	Fan	Example Fan	Example Base Server :: SystemFan
CIM_Fan	CentralElement (implied)	Profile Registration	Example Base Server :: SystemFan :: PRP
CIM_SystemDevice (for CIM_PowerSupply)	SystemDevice	Example Power Supply	Example Base Server :: SystemPowerSupply
CIM PowerSupply	PowerSupply	Example Power Supply	Example Base Server :: SystemPowerSupply
Clivi_F owel Supply	CentralElement (implied)	Profile Registration	Example Base Server :: SystemPowerSupply :: PRP

Implemented Class	Adaptation	Profile defining the Adaptation	Implementation Context for the Adaptation
CIM_ElementConformsToProfile (for central instances of Example Base Server profile)	ElementConformsToProfile	Profile Registration	Example Base Server :: PRP
CIM_ElementConformsToProfile (for central instances of Example Fan profile)	ElementConformsToProfile	Profile Registration	Example Base Server :: SystemFan :: PRP
CIM_ElementConformsToProfile (for central instances of Profile Registration profile)	ElementConformsToProfile	Profile Registration	Example Base Server :: PRP :: SelfPRP, Example Base Server :: SystemFan :: PRP :: SelfPRP, Example Base Server :: SystemPowerSupply :: PRP :: SelfPRP
CIM_RegisteredProfile (for Example Base Server profile)	RegisteredProfile	Profile Registration	Example Base Server :: PRP
OIM Devisters dDesfile	ReferencedRegisteredProfile	Profile Registration	Example Base Server :: PRP
CIM_RegisteredProfile (for Example Fan profile)	RegisteredProfile	Profile Registration	Example Base Server :: SystemFan :: PRP
CIM Degistered Drefile	ReferencedRegisteredProfile	Profile Registration	Example Base Server :: PRP
CIM_RegisteredProfile (for Example Power Supply profile)	RegisteredProfile	Profile Registration	Example Base Server :: SystemPowerSupply :: PRP
ONA Paristant Paris	ReferencedRegisteredProfile	Profile Registration	Example Base Server :: PRP, Example Base Server :: SystemFan :: PRP, Example Base Server :: SystemPowerSupply :: PRP
CIM_RegisteredProfile (for Profile Registration profile)	RegisteredProfile	Profile Registration	Example Base Server :: PRP :: SelfPRP, Example Base Server :: SystemFan :: PRP :: SelfPRP, Example Base Server :: SystemPowerSupply :: PRP :: SelfPRP
CIM_ReferencedProfile (for profiles referenced by Example Base Server profile)	ReferencedProfile	Profile Registration	Example Base Server :: PRP
CIM_ReferencedProfile (for profiles referenced by Example Fan profile)	ReferencedProfile	Profile Registration	Example Base Server :: SystemFan :: PRP
CIM_ReferencedProfile (for profiles referenced by Example Power Supply profile)	ReferencedProfile	Profile Registration	Example Base Server :: SystemPowerSupply :: PRP
CIM_ReferencedProfile (for profiles referenced by Profile Registration profile)	ReferencedProfile	Profile Registration	Example Base Server :: PRP, Example Base Server :: SystemFan :: PRP, Example Base Server :: SystemPowerSupply :: PRP

Note (1): This implementation is an optimization that merges three separate implementations into one implementation, as defined in <u>DSP1001</u>.

The object diagram in Figure 4 shows an example set of instances in this scenario. The implementation follows the recommendation to separate the implementation namespace from the Interop namespace.



468

In this scenario, the <code>system1</code> instance representing a managed system, the <code>fan1</code> instance representing a fan in that system, and the <code>ps1</code> instance representing a power supply in that system are all exposed in the implementation namespace "ABCCorp".

469

Version 1.1.0b

The Interop namespace contains four instances of RegisteredProfile that advertise conformance to the Example Base Server, Example Fan, and Example Power Supply profiles, and to the Profile Registration profile (that is, this profile).

- Profile conformance for the ps1 instance is determined through the scoping class methodology because that instance is not referenced by any ElementConformsToProfile instances.
- Profile conformance for the fan1, system1 and the four RegisteredProfile instances is determined through the central class methodology because these instances are referenced by the ManagedElement end of an ElementConformsToProfile association instance.
- Because some of the ElementConformsToProfile instances cross namespaces, the instances of these associations exist in both namespaces. The associated instances exist in only one of the namespaces. For example, the ElementConformsToProfile instance between <code>system1</code> and <code>prof1</code> has an instance in each of the two namespaces. In the instance in the implementation namespace, ManagedElement is a reference to the <code>system1</code> instance in the same namespace, and ConformantStandard is a cross-namespace reference to the <code>prof1</code> instance in the Interop namespace. In the instance in the Interop namespace, ConformantStandard is a reference to the <code>prof1</code> instance in the same namespace, and ManagedElement is a cross-namespace reference to the <code>system1</code> instance in the implementation namespace. See 6.3.4 for more information about cross-namespace associations.
- The scenario defined in this state description is used by some of the following use cases.

8.2 Use case: RetrieveProfileInformationForComputerSystem

- For the scenario defined in the SimpleStateDescription state description, this use case describes how a CIM client can retrieve profile information for an instance of the ComputerSystem adaptation. In that scenario, the Example Base Server profile (defining the ComputerSystem adaptation) is an autonomous profile.
- This use case has the following preconditions:
 - The instance path of a ComputerSystem instance (in the implementation namespace) is known.
 - It is known that the Example Base Server profile is an autonomous profile and thus the implementation will always use the central class methodology.
- The main flow for this use case consists of the following steps:
 - 1. Invoke the GetAssociatedInstancesWithPath() for ElementConformsToProfile operation on that ComputerSystem instance. The resulting RegisteredProfile instances represent all profiles to which that ComputerSystem instance conforms.
 - Iterate through the retrieved RegisteredProfile instances and inspect their RegisteredOrganization, RegisteredName and RegisteredVersion property values, which identify the profiles to which the ComputerSystem instance conforms.

8.3 Use case: RetrieveProfileVersionForFan

- For the scenario defined in the SimpleStateDescription state description, this use case describes how a CIM client can retrieve the version of the Example Fan profile to which an instance of the Fan adaptation conforms. In that scenario, the Example Fan profile (defining the Fan adaptation) is a component profile and has been implemented using the central class methodology.
- This use case has the following preconditions:
 - The instance path of a Fan instance (in the implementation namespace) is known.

491 492

475

479481

484

486

498

499

503 505

508

510

512

514

515

- It is known that the Example Fan profile is a component profile and that it has been implemented using the central class methodology.
- The main flow for this use case consists of the following steps:
 - 1. Invoke the GetAssociatedInstancesWithPath operation on the given Fan instance, filtering on the ElementConformsToProfile association. This will retrieve all RegisteredProfile instances representing profiles to which that Fan instance conforms. In this scenario, only one RegisteredProfile instance representing the Example Fan profile will be returned.
 - 2. The value of its RegisteredVersion property indicates the version of the Example Fan profile to which the given Fan instance conforms.

8.4 Use case: RetrieveProfileVersionForPowerSupply

- For the scenario defined in the SimpleStateDescription state description, this use case describes how a CIM client can retrieve the version of the Example Power Supply profile to which an instance of the PowerSupply adaptation conforms. In that scenario, the Example Power Supply profile (defining the PowerSupply adaptation) is a component profile and has been implemented using the scoping class methodology.
- This use case has the following preconditions:
 - The instance path of a PowerSupply instance (in the implementation namespace) is known.
 - It is known that the Example Power Supply profile is a component profile and that it has been implemented using the scoping class methodology.
- The main flow for this use case consists of the following steps:
 - 1. Invoke the GetAssociatedInstancesWithPath operation on that PowerSupply instance, filtering on the SystemDevice association. This will retrieve the (one) ComputerSystem instance that is the scoping instance of the PowerSupply instance.
 - 2. Invoke the GetAssociatedInstancesWithPath operation on that ComputerSystem instance, filtering on the ElementConformsToProfile association. This will retrieve all RegisteredProfile instances representing profiles to which that ComputerSystem instance conforms. In this scenario, only one instance representing the Example Base Server profile will be returned.
 - 3. Invoke the GetAssociatedInstancesWithPath() for ReferencedProfile operation on the returned RegisteredProfile instance representing the Example Base Server profile. This will retrieve all RegisteredProfile instances representing profiles referenced by the Example Base Server profile. In this scenario, three instances will be returned, representing the Example Power Supply, Example Fan, and Profile Registration profiles.
 - 4. Iterate through these retrieved instances and select the Example Power Supply profile based on the values of its RegisteredOrganization and RegisteredName properties. The value of its RegisteredVersion property indicates the version of the Example Power supply profile to which the PowerSupply instance conforms.

8.5 Use case: AlgorithmForRetrievingProfileInformation

- For the general case, this use case describes the algorithm for a CIM client to determine to which profiles a central instance of a given profile conforms, when the advertisement methodology implemented for that profile and for its scoping profiles is not known upfront.
- This use case has the following preconditions:

Version 1.1.0b

The instance path of a central instance of a given profile is known.

The profile reference and scoping hierarchies between the given profile and its top-level 521 autonomous profile is known, including the scoping path of each of those profiles. 522 Note that component profiles may define scoping elements that are not the central elements of their referencing profiles. For example, in the SimpleStateDescription scenario, the Example Fan profile could reference an additional Example Sensors profile that defines a scoping adaptation named System, that matches the ComputerSystem adaptation of the Example Base Server profile. The main flow for this use case consists of the following steps: 523 1. Invoke the GetAssociatedInstancesWithPath() for ElementConformsToProfile operation on the 525 central instance. If this operation returns one or more RegisteredProfile instances, the profile has been 527 implemented using the central class methodology, and each (typically one) returned instance represents a profile to which the central instance advertises conformance. Their RegisteredOrganization, RegisteredName, and RegisteredVersion properties of the 528 returned instances identify these profiles. If this operation returns no RegisteredProfile instances, the profile has been implemented using 530 the scoping class methodology; in that case, follow these steps: Navigate from the central instance to its scoping instance by following the scoping path 532 defined in the profile. Invoke the GetAssociatedInstancesWithPath() for ElementConformsToProfile operation 534 on that scoping instance. This returns the RegisteredProfile instances representing the profiles to which the scoping instance advertises conformance. If this operation returns one or more RegisteredProfile instances, the profiles of the 536 scoping instance have been implemented using the central class methodology, and each (typically one) returned instance represents a profiles to which the scoping instance advertises conformance. Go to step 4. 537 If this operation returns no RegisteredProfile instances, the scoping profiles also have 539 been implemented using the scoping class methodology, and step 3 needs to be recursively repeated until a scoping instance is reached that returns such instances. After that is reached, each (typically one) returned instance represents a profile to which the scoping instance advertises conformance. Go to step 4. 540 4. At this point, at least one RegisteredProfile instances representing profiles to which the top-most 542 scoping instances advertise conformance. Select the profile of those top-most profiles that directly or indirectly references the profile in 543 which you are interested. Invoke the GetAssociatedInstancesWithPath() for ReferencedProfile operation on the 545 RegisteredProfile instance representing the selected top-most profile, and repeat that operation recursively on its result, such that you traverse as many profile levels down as you had to traverse profile levels up to the top-most profile in step 3. At each level, if more than one instance is returned, select the profile that directly or indirectly references the profile in question. The RegisteredProfile instances resulting from the last such traversal represent the profiles to 546 which the original central instance advertises conformance.

Their RegisteredOrganization, RegisteredName, and RegisteredVersion properties of the returned instances identify these profiles.

8.6 Use case: DetermineConformingInstances

- Figure 5 is an object diagram for this use case and illustrates an implementation that conforms to the Example Fan profile described in the SimpleStateDescription scenario. The diagram shows some additional class adaptations defined in the Example Fan profile (compared to that scenario); schema classes are stated in the object diagram only for these additional adaptations. The central instances of the Example Fan profile are the two Fan instances, fan1 and fan2.
- The instances of adaptations defined in a profile form a graph, where those instances can be reached by association traversal from the central instances of that profile. Knowing the structure of this graph for the Example Fan profile, a CIM client can navigate to all these instances starting from the central instances of that profile, and can conclude from the existence of these instances that they conform to the Example Fan profile.
- This use case determines all instances of ordinary adaptations conforming to the Example Fan profile, given the set of all central instances of that profile. Note that association instances conforming to the Example Fan profile are not determined in this use case; they could be determined by using the GetReferencingInstancesWithPath() operation.

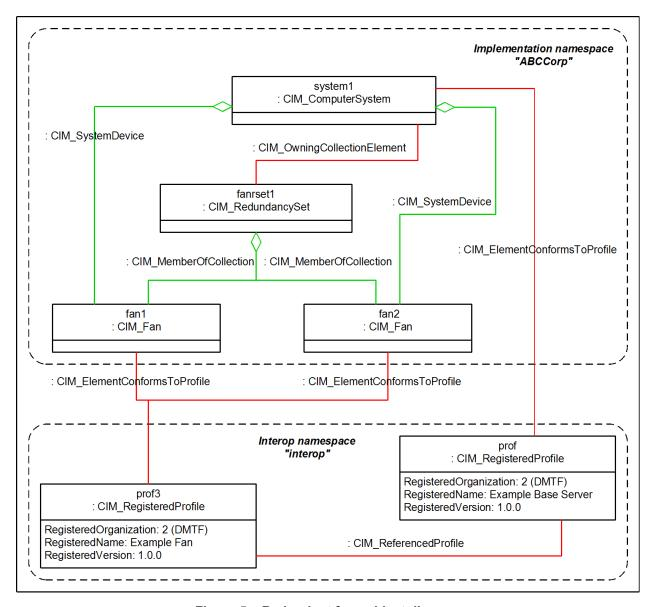


Figure 5 - Redundant fans object diagram

553 554

This use case has the following preconditions:

The main flow for this use case consists of the following steps:

556 558 · The instance paths of all central instances of the Example Fan profile are known.

 The navigation graph between instances of all adaptations defined in the Example Fan profile is known.

559 561

1. For each central instance and for each association adaptation defined in the Example Fan profile that starts at the Fan adaptation, invoke the GetAssociatedInstancesWithPath() operation on that instance, filtering on the association class and result class of that association traversal. This will retrieve all conforming instances of ordinary classes one hop away from the central instance; in this case, the RedundancySet instance fanrset1 and the RegisteredProfile instance profile2.

568

571

572

574

575

580

583

584

586

587

589

2. Repeat step 1 recursively for its resulting instances, until there are no more traversable adaptations defined in the Example Fan profile. This will retrieve the remaining set of conforming instances of ordinary classes; in this case, the ComputerSystem instance system1.

8.7 Use case: AlgorithmForDeterminingAdvertisedProfiles

- For the general case, this use case describes the algorithm for a CIM client to determine the set of profiles advertised by a WBEM server.
- This use case has the following preconditions:
 - The namespace path of the Interop namespace of the WBEM server is known.
- The main flow for this use case consists of the following steps:
 - 1. Invoke the GetClassInstancesWithPath() operation on the class of the RegisteredProfile adaptation in the Interop namespace.
 - This will retrieve the RegisteredProfile instances representing all profiles to which the WBEM server advertises conformance.
 - 2. Iterate through these retrieved instances and inspect the values of their RegisteredOrganization, RegisteredName, and RegisteredVersion properties, which identify these profiles.

8.8 Use case: AlgorithmForDeterminingTopLevelProfiles

- For the general case, this use case describes the algorithm for a CIM client to determine the top-level profiles advertised by a WBEM server. Top-level profiles of an implementation are those that are not referenced by any other profiles to which the implementation conforms. This is accomplished by determining which instances of RegisteredProfile are not antecedents for any ReferencedProfile associations.
- 577 Typically, top-level profiles are autonomous profiles that represent the largest scoping of the CIM representation of the target system and that reference component profiles. Note that autonomous profiles may be referenced by other profiles.
- 578 This use case has the following preconditions:
 - The namespace path of the Interop namespace of the WBEM server is known.
- The main flow for this use case consists of the following steps:
 - 1. Invoke the GetClassInstancesWithPath() operation on the class of the RegisteredProfile adaptation in the Interop namespace.
 - This will retrieve the RegisteredProfile instances representing all profiles to which the WBEM server advertises conformance.
 - 2. Invoke the GetAssociatedInstancePaths() operation on the class of the RegisteredProfile adaptation in the Interop namespace, filtering on the class of the ReferencedProfile association adaptation and on source role Antecedent.
 - This will retrieve the instance paths of the RegisteredProfile instances representing all profiles to which the WBEM server advertises conformance and that are referenced by other such profiles.
 - 3. Reduce the set of all profiles (retrieved in step 1) by the set of referenced profiles (retrieved in step 2), by means of comparing the values of their RegisteredOrganization, RegisteredName, and RegisteredVersion properties, which identify these profiles. This results in the set of all top-level profiles to which the WBEM server advertises conformance.

8.9 Use case: DetermineCentralInstancesForFan

- For the scenario defined in the SimpleStateDescription state description, this use case describes how a CIM client can determine the central instances of the Example Fan profile. In that scenario, the Example Fan profile is a component profile and has been implemented using the central class methodology.
- This use case has the following preconditions:
 - The instance paths of any RegisteredProfile instances advertising conformance of the implementation to the Example Fan profile are known.
 - These instance paths can be determined as described in use case AlgorithmForDeterminingAdvertisedProfiles. Note that an implementation may expose more than one such instance.
- The main flow for this use case consists of the following steps:
 - 1. For each RegisteredProfile instance for the Example Fan profile, invoke the GetAssociatedInstancesWithPath() for ElementConformsToProfile operation on that instance.
 - Because the Example Fan profile has been implemented using the central class methodology, the central instances of the Example Fan profile are returned.
 - If no instances are returned, the profile may not currently have any central instances. For example, the implementation may have chosen to represent pluggable fans as Fan instances only if they are plugged in, and the system may have no fans plugged in, currently. Note that older profiles require that an implementation exposes at least one central instance at any time.
 - Aggregate the central instances returned from all these invocations into one set.
 This set is the set of central instances of the Example Fan profile, for this implementation.

8.10 Use case: DetermineCentralInstancesForPowerSupply

- For the scenario defined in the SimpleStateDescription state description, this use case describes how a CIM client can determine the central instances of the Example Power Supply profile. In that scenario, the Example Power Supply profile is a component profile and has been implemented using the scoping class methodology.
- This use case has the following preconditions:
 - The instance paths of any RegisteredProfile instances advertising conformance of the implementation to the Example Power Supply profile are known.
- These instance paths can be determined as described in use case
 AlgorithmForDeterminingAdvertisedProfiles. Note that an implementation may expose more than one such instance.
 - It is known that the scoping profile of the profile in question is an autonomous profile (in this scenario, the Example Base Server profile). Therefore, the central class methodology will be supported at the level of that scoping profile.
- The main flow for this use case consists of the following steps:
 - For each RegisteredProfile instance for the Example Power Supply profile, invoke the GetAssociatedInstancesWithPath() for ReferencedProfile operation on that instance, filtering on the class of the ReferencedProfile association adaptation and on source role Antecedent.
 - This will return RegisteredProfile instances for the Example Base Server profile. Aggregate the instances returned from all these invocations into one set, and reduce the set by eliminating any duplicate instances. Note that the resulting set may contain more than one instance.

40

594

595

598

599

600

602 603

604

608

611

614

2. For each instance in the resulting set, invoke the GetAssociatedInstancesWithPath() for 617 ElementConformsToProfile operation on that instance. 618 Because the Example Base Server profile is an autonomous profile, the implementation will always use the central class methodology, and the central instances of the Example Base Server profile (that is, ComputerSystem instances) are returned. If no instances are returned, the Example Base Server profile may not currently have any central 619 instances. In this case, the Example Power Supply profile also has no central instances. 621 3. For each central instance of the Example Base Server profile, navigate across the scoping path of the Example Power Supply profile to its central instances by invoking the GetAssociatedInstancesWithPath operation on these instances, filtering on the association class of the SystemPowerSupplyDevice adaptation, and on the target class of the SystemPowerSupply adaptation. 622 Note that the filters used in this association traversal operation are tight enough to not return any undesired Fan instances. 4. Aggregate the SystemPowerSupply instances returned from all these invocations into one set. 624 This set is the set of central instances of the Example Power Supply profile, for this 625 implementation. 626 8.11 Use case: AlgorithmForDeterminingCentralInstancesOfProfile 627 Note to reviewers: This use case may not cover all cases at this point and deserves particular review. If we don't get it complete and specific enough, we need to remove it again or state the restrictions. This use case describes for the general case the algorithm for a CIM client to determine the central 628 instances of a given profile that is advertised by a WBEM server, when the advertisement methodology implemented for that profile and for its scoping profiles is not known upfront. This use case has the following preconditions: 629 631 The namespace path of the Interop namespace of the WBEM server is known. • The given profile is known by its registered name, organization, and version. 632 634 • The profile reference hierarchy between the given profile and its top-level autonomous profile is known, including the scoping path of each of those profiles. 635 The main flow for this use case consists of the following steps: 1. Invoke the GetClassInstancesWithPath() operation on the class of the RegisteredProfile 637 adaptation in the Interop namespace. This will retrieve the RegisteredProfile instances (and their instance paths) representing all 638 profiles to which the WBEM server advertises conformance. 2. Out of the returned RegisteredProfile instances, determine the subset of instances where the 640 values of their RegisteredOrganization, RegisteredName, and RegisteredVersion properties match the given profile.

RegisteredProfile instance:

641

643

If that subset contains more than one instance, repeat the following steps for each such

WBEM server use the same RegisteredProfile instance for advertising conformance.

3. Navigate to the RegisteredProfile instance representing the next scoping profile that has implemented the central class methodology, by following these steps, starting from the

instance. Note that there is no requirement that multiple implementations of the same profile in a

 Invoke the GetAssociatedInstancesWithPath() for ElementConformsToProfile operation 645 on the RegisteredProfile instance. 646 If one or more instances are returned, the profile has implemented the central class methodology; return from this recursive invocation of step 3. If no instances are returned, the profile has implemented the scoping class 647 methodology; continue with the following steps. Invoke the GetAssociatedInstancesWithPath() for ReferencedProfile operation on the 649 RegisteredProfile instance, filtering on the target role Dependent. 650 This will return the RegisteredProfile instances representing the referencing profiles of the profile. • Select the instance representing the scoping profile of the profile, utilizing knowledge 652 about the profile reference tree. Recursively invoke step 3 for the RegisteredProfile instance representing the scoping 654 profile of the profile. 656 4. Now that you have determined an instance of RegisteredProfile that represents the next scoping profile that uses the central class methodology. Invoke the GetAssociatedInstancesWithPath() for ElementConformsToProfile operation on that RegisteredProfile instance. This returns the central instances of that profile. 5. Based on knowledge about the scoping paths of each profile in the chain of referencing profiles 658 whose RegisteredProfile instances were traversed in the previous steps, construct the effective scoping path between the originally given profile to the next scoping profile that uses the central class methodology. 659 Each of the central instances returned in step 4, is also a scoping instance in that effective scoping path. Navigate from each of these scoping instances across the effective scoping path to the central instances. The resulting instances are the central instances of the originally given profile. 660 8.12 Use case: AlgorithmForDeterminingCentralOrScoping 661 For the general case, this use case describes the algorithm for a CIM client to determine whether a profile represented by a given RegisteredProfile instance has been implemented using the central class methodology or the scoping class methodology. 662 This algorithm is based on whether ElementConformsToProfile associations are directly linked to the given instance of RegisteredProfile. 663 This use case has the following preconditions: The instance path of a RegisteredProfile instance (in the Interop namespace) is known. 665 666 The main flow for this use case consists of the following step: 1. Invoke the GetAssociatedInstancesWithPath() for ElementConformsToProfile operation on the 668 given RegisteredProfile instance. If one or more instances are returned, the central class methodology has been implemented. 669 If no instances are returned, the scoping class methodology has been implemented. 670 671 If the profile represented by the given RegisteredProfile instance is an autonomous profile, the scoping class methodology also has been implemented at the same time, because for autonomous profiles, both advertisement methodologies fall together and result in the same

42

implementation.

8.13 State description: PeerComponentProfileStateDescription

- This scenario illustrates the relationship between RegisteredProfile instances for a component profile (Example Fan) that references another component profile (Example Sensors).
- In this scenario, it is assumed that the Example Sensors profile has been implemented for speed sensors of the fans for which the Example Fan profile has been implemented. The Example Fan profile is the scoping profile for the Example Sensors profile, and the reference to the Example Sensors profile in the Example Fan profile is represented using ReferencedProfile instances between the respective RegisteredProfile instances.

Implementation namespace svstem1 "ABCCorp" : CIM_ComputerSystem : CIM_ElementConformsToProfile : CIM_SystemDevice : CIM_SystemDevice : CIM_AssociatedSensor tachsensor1 fan1 : CIM Sensor : CIM Fan : CIM_ElementConformsToProfile : CIM_ElementConformsToProfile Interop namespace "interop" profile1 : CIM_RegisteredProfile RegisteredOrganization: 2 (DMTF) RegisteredName: Example Base Server RegisteredVersion: 1.0.0 profile2 : CIM_RegisteredProfile RegisteredOrganization: 2 (DMTF) : CIM_ReferencedProfile RegisteredName: Example Fan RegisteredVersion: 1.0.0 : CIM ReferencedProfile profile3 : CIM RegisteredProfile RegisteredOrganization: 2 (DMTF) : CIM ReferencedProfile RegisteredName: Example Sensors RegisteredVersion: 1.0.0

Figure 6 - Referencing component profiles object diagram

677

679

8.14 State description: ProfileComplianceHierarchyStateDescription

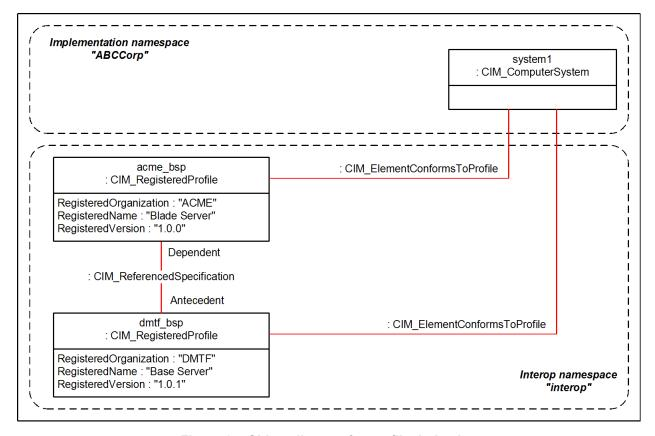
Figure 7 depicts the hierarchy of RegisteredProfile instances associated through ReferencedProfile instances that would represent a modular system with a chassis manager and an included blade server with RAID storage. This figure is provided as an example to illustrate the nature of the relationships among the various autonomous and component profiles. Also depicted are the relationships between component profiles.

: CIM_RegisteredProfile (Autonomous) RegisteredOrganization: 2 (DMTF) RegisteredName: Modular System RegisteredVersion: 1.0.0 : CIM ReferencedProfile-: CIM_ReferencedProfile-: CIM RegisteredProfile (Autonomous) : CIM RegisteredProfile (Autonomous) RegisteredOrganization: 2 (DMTF) RegisteredOrganization: 2 (DMTF) RegisteredName: Base Server RegisteredName: Chassis Manager RegisteredVersion: 1.0.0 RegisteredVersion: 1.0.0 : CIM_ReferencedProfile CIM_ReferencedProfile -: CIM_ReferencedProfile-: CIM RegisteredProfile : CIM RegisteredProfile : CIM RegisteredProfile (Autonomous) RegisteredOrganization: 2 (DMTF) RegisteredOrganization: 2 (DMTF) RegisteredOrganization: 11 (SNIA) RegisteredName: Fan RegisteredName: Physical Asset RegisteredName: Host HW RAID RegisteredVersion: 1.0.0 RegisteredVersion: 1.0.0 RegisteredVersion: 1.0.0 -: CIM_ReferencedProfile--: CIM ReferencedProfile -: CIM ReferencedProfile--: CIM ReferencedProfile-: CIM RegisteredProfile : CIM RegisteredProfile : CIM RegisteredProfile RegisteredOrganization: 11 (SNIA) RegisteredOrganization: 2 (DMTF) RegisteredOrganization: 2 (DMTF) RegisteredName: Block Services RegisteredName: Physical Asset RegisteredName: Fan RegisteredVersion: 1.0.0 RegisteredVersion: 1.1.0 RegisteredVersion: 1.0.0 : CIM ReferencedProfile

Figure 7 - Profile compliance hierarchy object diagram

8.15 State description: ProfileDerivationStateDescription

The object diagram in Figure 8 shows an implementation that conforms to a base profile and its derived profile.



684

Figure 8 – Object diagram for profile derivation

685

687

688

This diagram assumes a "Blade Server" profile defined by ACME that is derived from a "Base Server" profile defined by DMTF.

Conformance of the implementation to the ACME "Blade Server" profile is indicated by the acme_bsp instance, and conformance to the DMTF "Base Server" profile is indicated by the dmtf bsp instance.

Because both of these profiles are autonomous profiles, the central and scoping path methodologies fall together causing the ElementConformsToProfile adaptation to be implemented for both profiles.

Because both profiles define CIM_ComputerSystem as their central element, each instance of CIM_ComputerSystem will be targeted by ElementConformsToProfile adaptations for both profiles.

Note that if conformance to a derived profile is advertised, it is not required that conformance to its base profile is also advertised. For example, the DMTF "Base Server" profile may in turn be derived from a DMTF "Computer System" profile which was chosen not to be advertised in this particular implementation.

ANNEX A

(informative)

Change log

Table 16 - Change log

	Version	Date	Description				
	1.0.0 (prelim)	2006-12-06	Released as a Preliminary Standard				
	1.0.0	2007-06-25	Released as a Final Standard				
692			Released as a Work in Progress, with the following changes:				
693			 Converted to DMTF machine readable format. This included using new concepts from DSP1001 v1.1, such as class adaptations, features, constraints, generic operations and DMTF adaptation diagrams. The functionality of this profile in v1.1.0 is the same as in v1.0.0, it is just now described using these new concepts. Implementations that conformed to v1.0.0 of this profile, will also conform to v1.1.0 of this profile. 				
694					 Added ability to represent the software identity of a profile implementation, as an optional feature. 		
695							 Deprecated the use of leading slash (/) characters in namespace names. For producers of namespace names, tightened the permission to use a leading slash to become a recommendation against using a leading slash.
696	1.1.0b	2013-06-24	Deprecated the use of "root/interop" as a name for the Interop namespace.				
697	1.1.00	2013-00-24	2010 00 24	2010 00 21	2010 00 21	2010 00 21	 Removed requirements on profile authoring, since these are now covered by DSP1001 v1.1. This caused the following v1.0 subclauses to be removed:
698				"Central Class and Central Instance Identification"			
699							 "Scoping Class and Scoping Instance Identification"
700				"Association Traversal Path Existence"			
701						"Overlapping Profile Definitions"	
702							 Cleaned up terms and definitions. Deprecated the term "subject profile", replacing it with "registered profile".
703			 Changes in use cases and state descriptions to better communicate the important scenarios. 				
704			Other small clarifications.				

705

Bibliography

- 706 DMTF DSP0206, WBEM SLP Template 2.0, http://www.dmtf.org/standards/published_documents/DSP0206_2.0.0.txt
- 707 DMTF DSP1054, *Indications Profile 1.2*, http://www.dmtf.org/standards/published_documents/DSP1054_1.2.pdf